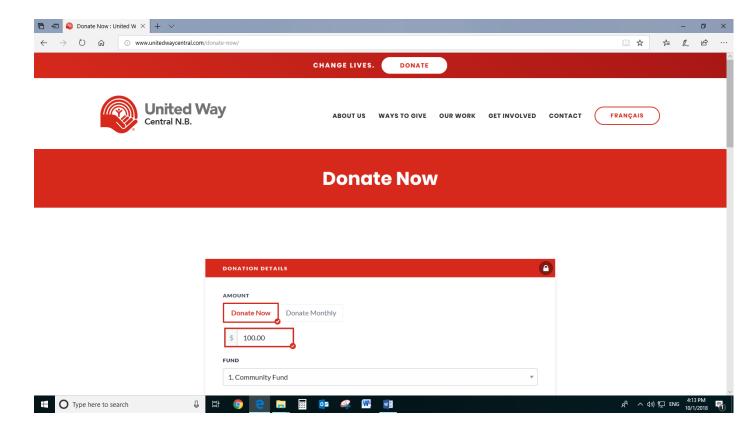


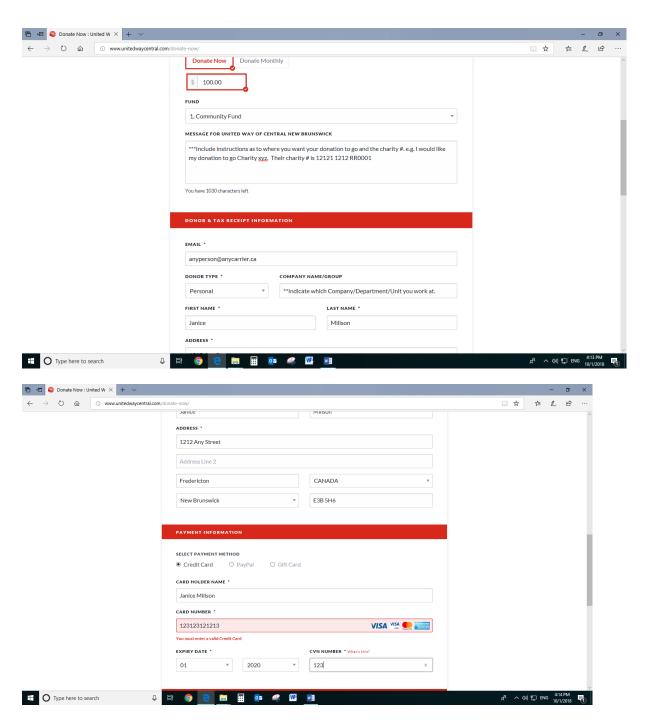
Instructions for Online Credit Card or Debit Donation

- Select one time or monthly donation
- Insert the amount
- Click on drop down box to select how you want your donation used

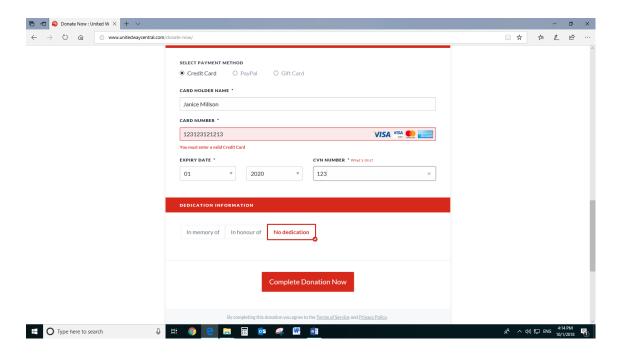


- If you wish to designate your donation to other charities, please include the name of the Charity and their Charity # in the message box as shown below.
- Please include the name of the Company, Department or Unit you work at in the box entitled Company name/Group.









When the transaction is complete you receive a thank you message for your donation. It indicates if the donation is one time or monthly and a confirmation number. It also indicates a confirmation email with your tax receipt will be sent to the email address that was provided.